

First-hand experiences of some of our happy customers.

bath**sense** BESPOKE

3p asianpaints

Welcome to a book of real stories that will handhold you through the meticulous bathroom renovation process undertaken by Bathsense Bespoke. The first-hand experiences of our customers will give you an understanding of our thoughtful end-to-end bathroom design to execution process and help you make an informed decision.





The journey of renovating **Dr. K.S.M Shareef's** regular bathroom into a Bespoke bathroom.

"Plumbing is such an important part of the bathroom renovation process and the Bathsense Bespoke team have truly exceeded my expectations when it comes to plumbing solutions."

"I was really stressed out with the hassles that come with bathroom renovation. But these guys really impressed me with their smooth execution and quality of work."

"I was so happy when I got the bathrooms ready on the date that they had promised. This was possible only due to the engineers' constant supervision, superb team work and the choice of contractors hired."



Clear understanding of the task at hand.

"First, the designers understood the reason for renovation and challenges faced by me in my old bathroom."











Expert recommendations from Bespoke designers.

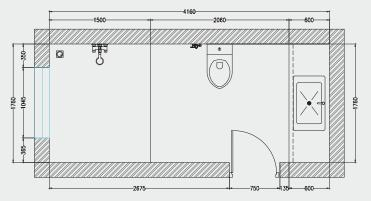
"The Bespoke designers made sure I got solutions for all my requirements."

CUSTOMER REQUIREMENTS		EXPERT SOLUTIONS		
	Optimisation of space	Bathroom segregated into dry and wet area by including a shower partition.	Vanity added below basin.	Sitting space added to the shower area for convenience.
	Addition of storage in common area	Storage space added outside the bathroom.		
	A modern-looking bathroom	Subtle Perfection & Sanctuary themes used for a beautiful minimalistic-looking bathroom with a touch of nature.		



Presenting the Blueprint and 3D Render for better understanding.

"The Bespoke designers helped me visualise my bathroom even before the work started."







"And finally, this is what my bathroom looks like."








"The Bespoke transformation at a glance"






A Bespoke Bathroom!

"Now, every bathroom in my home is a Bespoke bathroom."

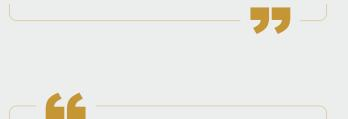





The journey of renovating Mr. Nabeel Farookie's regular bathroom into a Bespoke bathroom.



"I was looking for end-to-end bathroom renovation services and with Bathsense Bespoke I came across the most supportive and hard-working team working on my bathroom, from start to end."



"I really wanted my bathroom to look a specific way. The Bathsense Bepoke team diligently incorporated my feedback into their master design plan. My bathroom now looks even better than I had imagined."



"I was extremely happy with the high-grade quality of the accessories used as well as their overall designing expertise and execution."





Clear understanding of the task at hand.

"First, the designers understood the reason for renovation and challenges faced by me in my old bathroom."







Expert recommendations from Bespoke designers.

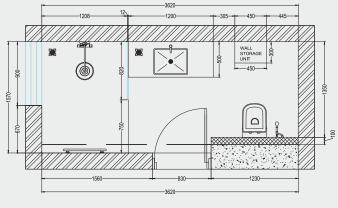
"The Bespoke designers made sure I got solutions for all my requirements." $\,$

CUSTOMER REQUIREMENTS		EXPERT SOLUTIONS	
	Wet & dry area division	Introduced a shower enclosure to segregate the dry and wet area.	
	Better storage area	Vanity & tall unit installed for additional storage.	
	A luxury look for the bathroom	Urban Vogue theme with French gold fittings used for an ultra luxe look.	
	Issue with common plumbing & electric line	Interconnected plumbing and electric lines split into 2 different parts.	



Presenting the Blueprint and 3D Render for better understanding.


"The Bespoke designers helped me visualise my bathroom even before the work started."







"And finally, this is what my bathroom looks like."












"The Bespoke transformation at a glance"





A Bespoke Bathroom!

"Now, every bathroom in my home is a Bespoke bathroom."



A Bespoke Bathroom!



The journey of renovating **Smt**. **Narayani's** regular bathroom into a Bespoke bathroom.

"I was facing a lot of challenges with my bathroom. The Bathsense Bespoke team patiently solved all those problems with their complete & efficient bathroom renovation services."

"I was delighted to see how my bathroom shaped up, right on time. All because of their commendable co-ordination and execution!

"I am absolutely happy with thei<mark>r excellent</mark> designs, quality products and overall work."



Clear understanding of the task at hand.

"First, the designers understood the reason for renovation and challenges faced by me in my old bathroom."







Expert recommendations from Bespoke designers.

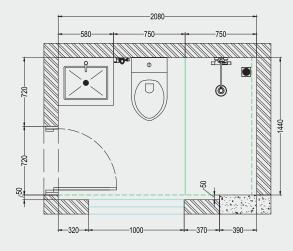
"The Bespoke designers made sure I got solutions for all my requirements."

CUSTOMER REQUIREMENTS		EXPERT SOLUTIONS	
<u> </u>	Water-proofing	Dampblock 2K & Hydroloc technology used, to stop leakages.	
	More storage space	Vanity above the ledge wall & wall- mounted closet provided for optimized storage space.	
	Clean site after process	Debris removed and other construction paraphernalia cleaned out for clean and hygienic premises.	
	Modern-looking bathroom	Urban Vogue design provided for a contemporary look.	
(t)	Long-lasting door	UPVC door installed for durability.	



Presenting the Blueprint and 3D Render for better understanding.

"The Bespoke designers helped me visualise my bathroom even before the work started."







"And finally, this is what my bathroom looks like."





"The Bespoke transformation at a glance"





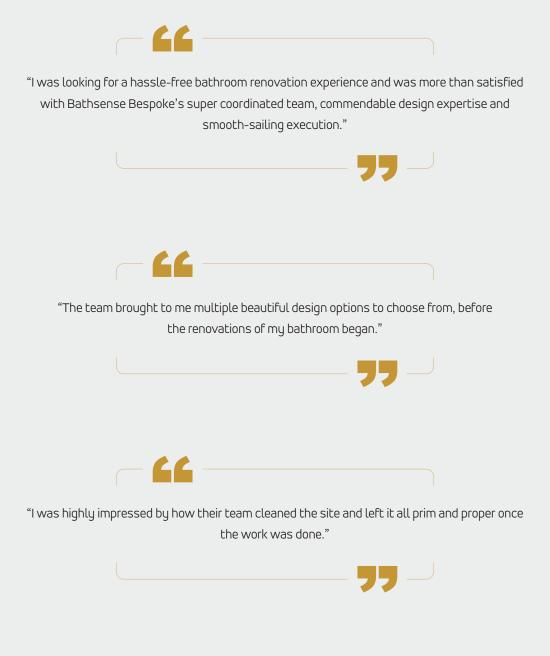
A Bespoke Bathroom!

"Now, every bathroom in my home is a Bespoke bathroom."



A Bespoke Bathroom!

The journey of renovating Mr. TS Kuttan's regular bathroom into a Bespoke bathroom.





Clear understanding of the task at hand.

"First, the designers understood the reason for renovation and challenges faced by me in my old bathroom."







Expert recommendations from Bespoke designers.

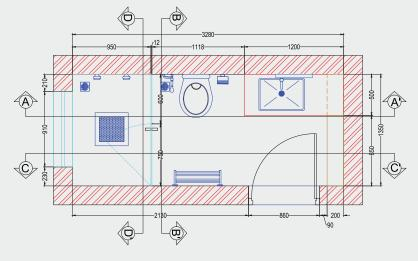
"The Bespoke designers made sure I got solutions for all my requirements."


CUSTOMER REQUIREMENTS		EXPERT SOLUTIONS	
	Wet & Dry area division	Installed shower enclosure to segregate wet and dry area.	
	Better storage area	Vanity & tall unit installed for additional storage area.	
	Natural ambience	Sanctuary theme adopted, using wooden planks and floral tiles to add a touch of nature to the bathroom.	
	Hygiene	Regular end-of-the-day site cleaning undertaken to maintain hygiene.	



Presenting the Blueprint and 3D Render for better understanding.

"The Bespoke designers helped me visualise my bathroom even before the work started."








"And finally, this is what my bathroom looks like." $\,$







"The Bespoke transformation at a glance"



A Bespoke Bathroom!

The journey of renovating Mr. Sabu Philip's regular bathroom into a Bespoke bathroom.





Clear understanding of the task at hand.

"First, the designers understood the reason for renovation and challenges faced by me in my old bathroom."







Expert recommendations from Bespoke designers.

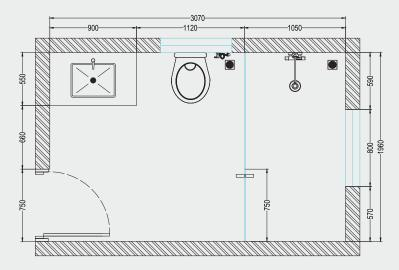
"The Bespoke designers made sure I got solutions for all my requirements." $\,$

CUSTOMER REQUIREMENTS		EXPERT SOLUTIONS
	Wet & Dry area division	Provided shower partition to segregate bathroom into wet and dry area.
	Modern-looking bathroom required	Subtle Perfection theme used for an ultra modern look.
	Cleaning and debris removal	Debris removed and all construction paraphernalia wrapped up for a clean and hygienic site.
(f)	Long-lasting door	UPVC door provided for durability.
	Additional storage space	Vanity Provided Below washbasin.



Presenting the Blueprint and 3D Render for better understanding.

"The Bespoke designers helped me visualise my bathroom even before the work started."







"And finally, this is what my bathroom looks like."










"The Bespoke transformation at a glance"



A Bespoke Bathroom!

OTHER HAPPY CUSTOMERS



The journey of renovating Mr. Shantanu Pusalkar's regular bathroom into a Bespoke bathroom.



"I was impressed by the end results of my newly renovated bathroom. Their team, indeed did a fabulous job with it and delivered what they promised."










OTHER HAPPY CUSTOMERS



The journey of renovating Mr. Nishith Pandya's regular bathroom into a Bespoke bathroom.

"I wanted my bathroom renovation exp<mark>erience</mark> to be hassle-free and thanks to Bathsense Bespoke's one-point contact bathroom renovation services I got exactly what I was looking for."

"All the team members were extremely professional and right on time to revert to all of my concerns."



Asian Paints Limited, Asian Paints House, 6A, Shantinagar, Santacruz (E), Mumbai - 400055, India.
Tel: +91 22 3981 8000 Fax: +91 22 3981 8888 bathsense.asianpaints.com