


GLEAMING, GLISTENING & GORGEOUS



3

### Introduction

A The true essence of luxury interiors in residential and commercial spaces involves customised design - right from art to tailored furniture with the end goal of living in a state of convenience and comfort. Whether your client's taste is contemporary, ultra modern, or timeless classical,

Woodtech polyester with its high gloss retention, zero maintenance and hardness is the perfect solution and embodies luxury in modernism.

SINIINOC

Wooden Wizardry — Reigniting the Passion

.....18

.....20



Colour Coded — Exploring the Kaleidoscope

.....O8

...... 12

......26

.....30

### Wonderfully White

— The Ultimate Sophistication

# An Exquisite and Elegant BATHROOM




Imagine a bathing space with Calcutta Marble against a backdrop of brass and gold accents, modern fittings, pendant lights, ribbed details on the dresser and a backlit mirror. Add to this to offset the pattern and grain resulting in a bathroom that exudes elegance and luxury.





Beautiful high reflection fihishes that can also protect materials in wet and humid areas.

# A Sparkling Ultra Modern KITECHEN







Create a modern, minimal, spacious contemporary kitchen with white wood polyester cabinets over the wallpaper. The glossy finish will help to bounce light around giving the illusion of a larger space and the perfectly designed, easy to maintain material adds the perfect touch to this timeless classic design.

# The Ritz & Dazzle of an Entertainment PAD

High class grandeur and exquisite refinement is synonymous with a 21st century bachelor haven. Showcase the most luxurious leather furnishings, wall sized artwork, automated technology, along with a low maintenance, low fuss application of polyester on a section of marble wallpaper or wood. With its highly reflective quality, this material will emphasise the architectural details of this area.





ACCENT -

Highlight architectural features, here cruved walls especially within monochromatic interiors.

ASIAN PAINTS | WOODTECH POLYESTER GOLD 13

## Wooden Wizardry


-----Reigniting the Passion


GLAZE MAGAZINE

16

# A Radiant Royal LIVING ROOM

The once traditional living room is now a chic and contemporary one but wood continues to be the most loved material for the design. Wooden cladding can be used across the ceiling and walls and as a contrast with conventional fabrics and patterns. The versatility, durability of polyester provides a sustainable option over other alternatives while adding an element of luxury as well.





PRESERVE +

Preserve the quality of wood so it can be used extensively over larger surfaces (walls, ceilings, counters) with an added oomf

# Encapsulating Success: A TIMELESS, DELUXE HOME OFFICE

Work from home is a reality for many across the world as a result of the pandemic. Office spaces within the house now take on a luxurious new look with floor lamps, artifacts, stark flooring among other design features. The low maintenance quality of polyester in this space makes the classic combination of marble, wood and gloss a symbol of success and authority.



# IKISZI ZENVIIRONMENTS



Japanese inspired wooden interiors to give the luxe, Zen vibe is a popular theme for many book cafes. Less is more in these minimalistic spaces and polyester woodtech incorporates this global trend by effortlessly using gloss to blend the earthiness ofnatureinspireddesign with cosmopolitan aesthetics.



REVITALISE ★

Refine and modernise the usage of wood and earthy elements to fit the modern, cosmopolitan environments for a luxurious feel



Use over translucent materials that have the capacity to diffuse light for a screen-like effect





# The Jazzy Snazzy HOME BAR

The quintessential elements of the 70's style-bold colour and stylistic contrasts, geometric patterns, mirrored surfaces are now back in demand with a modern spin. Using the glossy finish of polyester for the wooden cladding provides the signature theme of grandeur and luxury which is the highlight of this Hollywood style Home Bar.

ASIAN PAINTS | WOODTECH POLYESTER GOLD 27

29

# Perfectly Pink NAIL SALON



Design is everything when it comes to delivering the ideal salon space. A touch of sophistication and elegance is provided with the play of colours and contrasts with charcoal, rose gold and pink and the application of polyester over the metallic wallpapers provides the straight out of a magazine look which is sure to entice clients.



### The Adventure Den, A KID'S DREAMLAND



Mix and match colours and tones to make this room pop. Think neutral tones paired with pastels and create spaces within spaces with the use of gloss on the contrasting surfaces. The versatility of polyester allows you to play around and create whiteboards on any part of the room, making it child friendly and an easy to clean space.



DOODLE **♦** 

High-gloss smooth finish that doubles as a white-board surface to encourage creativity and learning.

### Pre Painting Instructions

#### SANDING:

Sand the wooden surface along the grains using sand paper no. 180, and then 320 or 400. Wipe surface to clean off loose dust particles.



### **INSULATION:**

Apply 1-2 coats of WoodTech Epoxy Insulator to insulate from oil & resin from the wood, also it reduces absorption of a paint material on Veneer or Plywood & MDF.



### DENT FILLING:

If the surface has dents, apply WoodTech Filler with a putty knife over the dented area.



#### STAINING:

To colour, apply WoodTech Wood Stains Interiors or WoodTech Wood Stains Exteriors by ragging or spraying. Allow to dry for 30 to 120

### Unsurpassed Gloss **Quality**

High Gloss Retention

property ensures that the

furniture continues to shine ever after years of painting

Its high gloss retention

High Gloss finish which gives a very high depth-of-image and a mirror like look

Zero Maintenance WoodTech Polyester Gold is a zero maintenance finish-due to its unmatched heat resistance, high stain resistance and excellent scratch resistance

Ever Lasting Elegance Unmatched hardness of the film gives it the best scratch, stain and heat resistance

### Paint Application Process

#### STEP1

WOODTECH EPOXY INSULATOR (BASE HARDENER RATIO-1:1) FIRST COAT **SPRAYING** 

#### STEP 2

WOODTECH POLYESTER GOLD BASE PARAFFINED CATALYST SP. ACCELERATOR FIRST COAT **SPRAYING** 

### STEP3

WOODTECH POLYESTER GOLD BASE PARAFFINED CATALYST SP. ACCELERATOR SECOND COAT **SPRAYING** 



\*first few coats take 10-12 minutes to tack free, recoating time decreases with subsequent coats.

Apply 6-8 coats of asian paints paraffined polyester gold as per the above steps.

Buffing is necessary to get the required gloss of asian paints paraffined polyester.

Buffing should be carried out after 24-48 hours of application of last coat.