

PRODUCT CODE 5642

Professional Ultima Stretch

Asian Paints Professional Ultima Stretch is a water-based, high performance exterior paint developed with a unique stretchable film technology, which allows it to cover hairline cracks, with a 7 year performance warranty.

PRODUCT BENEFITS



Stretch Quality

Professional Ultima Stretch is developed with unique characteristics that offers tough films (Stretchability with hardness), giving good stretch ability alongwith required Dirt pick up resistance.



Professional Ultima Stretch comes with a comprehensive 7 year performance warranty* (5 year warranty for coastal markets). *For further details please refer to the Professional Ultima Stretch Product Warranty booklet.



Advanced Anti-algal Property

Professional Ultima Stretch Emulsion contains an advanced anti-algal formula which keep away algal growth from your walls.

Excellent Dirt Pick up Resistance

Professional Ultima Stretch is designed with a unique Dirt Pick Up Resistance (DPUR) property. It fights dust from settling on the wall surface and thereby retains the initial beauty.



Colour Stay™ Technology

Professional Ultima Stretch uses specially formulated high-performance colour pigments and binder technology, which offer excellent resistance to ultraviolet radiation. This ensures brighter, cleaner shades that will not fade, ensure your home continues to look beautiful over time.







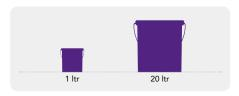
PRODUCT FEATURES

STRETCHABLE



* Based on lab elongation results.

AVAILABLE PACKS



Shelf life: 3 years from date of manufacture in original tightly closed containers away from direct sunlight and excessive

COLOURS AVAILABLE




1500 shades as per the Asian Paints Colour Spectra.

FINISH



Refer to sheen levels in technical details

COVERAGE



**Actual coverage may vary from the quoted coverage due to factors such as method and condition of application and surface roughness and porosity.

HOW TO APPLY

PRE PAINTING STEPS



PLASTER New masonry surfaces must be allowed to cure completely. It is recommended to allow 28 days as the curing time for new masonry surfaces.

CLEANING Surface should be free from any loose paint, dust or grease. Growths of fungus, algae

or moss should be removed by

wire brushing and water. When

the underlying surface exhibits chalkiness, in spite of thorough surface cleaning, use Asian Paints

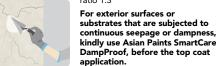
SmartCare Primero.



FILLING FOR CRACKS For filling cracks upto 3mm use Asian Paints SmartCare Crack Seal.

FILLING FOR HOLES & DENTS

In case of dents and holes use Asian Paints Wall Putty or a mix of white cement and fine sand in the ratio 1:3



PAINT APPLICATION PROCESS



HORIZONTAL SURFACES LIKE TOP OF WINDOWS, LEDGES SHOULD BE PAINTED WITH

3 COATS OF PROFESSIONAL ULTIMA ULTIMA FOR GREATER PROTECTION					
APPLICATION OF PRIMER IS MANDATORY					
STEP 3 FIRST COAT PROFESSIONAL ULTIMA STRETCH BRUSH / ROLLER / SPRAY	5642	WATER	BRUSH 40 ROLLER 40 SPRAY 40	BRUSH 35 - 45 SPRAY 35 - 45	4 - 6 HRS
STEP 4 SECOND COAT PROFESSIONAL ULTIMA STRETCH BRUSH / ROLLER / SPRAY	5642	WATER	BRUSH 40 ROLLER 40 SPRAY 40	BRUSH 35 - 45 SPRAY 35 - 45	4 - 6 HRS

1. As measured through a Ford cup. 2. Recoat period is quoted for 25° C and 50% Relative Humidity, these may vary under different conditions. 3. Some shades may require 3 coats for proper hiding.



HOW TO CHOOSE COLOURS

Browse through Asian Paints colour tools to help you find the right colour combination

FORESITE SERVICE





*These shades are for reference only. Please refer to the Colour Spectra or Colour Palette for correct shade reference

COLOUR SPECTRA FAN DECK*



IMAGINE EXTERIORS SKYLINE (FOR RESIDENTIAL TOWERS)



ADDITIONAL INFORMATION

POST PAINTING CARE

For the best performance of the paint, ensure proper washing of the painting surface and cleaning of all algal and fungal growth, if any, at regular intervals of six months.

For any further information, please visit www.asianpaints.com/ultimacare

TECHNICAL DETAILS

- a. Drying time: Surface dry time 30 minutes
- b. Sheen levels: 3 12 at 60 ° GH
- c. Flash point IS101/1987 Part 1, Sec 6: NA
- **d. Stability of thinned paint**: To be used within 24 hours

PRECAUTIONS

- Do not apply when ambient temperature is less than 10°C or if the temperature might drop to this level within 4 hours of application.
- > Do not over-thin or over-extend the brush.
- > Tint using Asian Paints machine colourants only.
- Stir well and strain before use.
- > Tinted paints need thorough shaking immediately after tinter addition as well as before use.
- For extremely rough surface: Application by brush is recommended to ensure all the grooves are covered well.
- Paint will not cover existing cracks, proper care to be taken to ensure the cracks are filled first and then topcoat is applied.
- For surfaces having heavy algal infestation, proper cleaning followed by application of BIO BLOCK is mandated.
- Primer coat or only one coat of topcoat should not be kept exposed in monsoon. Complete application before monsoon to be ensured.
- > Specially in pre-monsoon season, horizontal surface to be coated first and then vertical. This will help reduce the streak marks of algal growth if any.
- > For best performance ensure that the surface is dry. On moisture meter it should be under the green zone. In case it is in Red zone, find out the source of water and address it before painting.
- > pH of wall to be below 12, if higher use of Smart Care Primero recommended.

SAFETY FEATURES

- Xindly refer to the MSDS for Asian Paints Professional Ultima Stretch which gives detailed information on safety measures while handling the paint, which is available on request.
- > Store the container with the lid tightly closed in an upright position, in a cool, dry place
- > Keep out of reach of children and away from eatables.
- > May be harmful if swallowed. In case of ingestion seek immediate medical attention.
- > Wear eye protection during application. In case of contact with eyes, rinse immediately with plenty of water and seek medical advice.
- > In case of skin contact immediately wash skin with soap and plenty of water. Get medical attention if irritation develops or persists.
- Do not breathe vapour or spray. It is recommended to wear suitable nose pad during sanding and surface preparation to avoid dust inhalation
- > Do not pour leftover paint down the drain or in water courses.
- In the event of spills, contain spillage using sand or earth.
- No added Lead, Mercury or Chromium compounds.
- Left-Over Paint Disposal: Left-over paint/drums should not be disposed in soil/drains. Consumers should consult a local recycling agency for proper disposal of paint/drums.